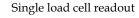
Wireless Load Monitor INFINITY MODEL LMI







Multiple load cell readout







Applications:

- Lifting, Tension & Pulling test
- Marine & offshore load testing and monitoring
- Crane and Safety monitor

Features

- Wireless 200M Licence exempt
- Capacity Upto 150T
- Indicator readout-16 Load cells
- Heavy Duty Alloy steel construction for all weathers usage & durability
- Temperature operation range
 -20 to + 70°C
- White LCD High Visibility

With the latest digital technology the INFINITY LMI is fully digital with remote monitoring using a 450MHz wireless telemetry transmission. The load cell is fully digital and temperature compensated and make installation and operation simple. Using a Wireless Handheld Indicator transmission distance is 200metres and can incorporate with RS232 to a computer. Display Unit is in lb, kg, t.

One indicator can read upto 16 load cells for TOTAL Load – Multiple channel capability Memory record upto 100 readings

Functions: Display, Calibration Operation Key

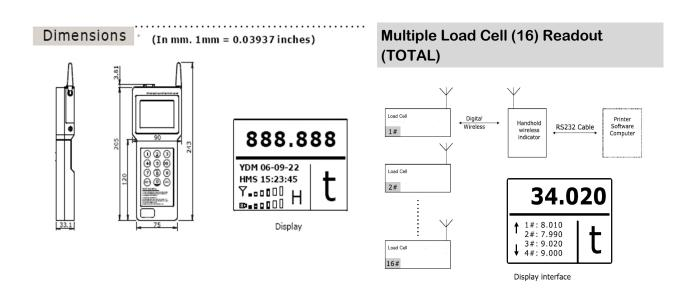
Load cell are made with high strength alloy steel (stainless steel option).

Powered by Lithium-Ion battery

Option: remote large display

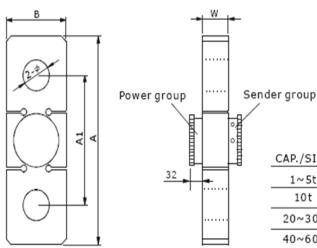
RS232C data recording on PC via software

Wireless Load Monitor INFINITY MODEL LMI



Dimensions

(In mm. 1mm = 0.03937 inches)



Notes:

- There is a switch inside, when the unit is vertical with the antenna is upturned, the power will be on.
- 2. The unit power will be off when the unit is charging.

CAP./SIZE	Α	A1	В	W	φ	Hook
1~5t	230	160	76	34	28	7/8
10 t	280	180	90	47	38	11/4
20~30t	370	230	125	55	53	13/4
40~60t	430	254	150	85	73	21/2
100~150t	580	320	220	115	98	31/2